











# **Model Number**

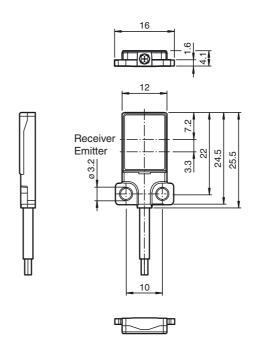
### OBT30-R3F-E0-L

Laser triangulation sensor with background suppression with 2 m fixed cable

### **Features**

- · Very flat design for direct mounting without mounting bracket
- DuraBeam Laser Sensors durable and employable like an LED
- Small parts detection from 0.05 mm
- Highly visible light spot, even on dark materials
- Extremely small light spot for very high switching point accuracy
- Precision object detection, almost irrespective of the color

### **Dimensions**



# **Electrical connection**



www.pepperl-fuchs.com

Singapore: +65 6779 9091

fa-info@sg.pepperl-fuchs.com



#### **Technical data** General specifications Detection range 3 ... 30 mm standard white, 100 mm x 100 mm Reference target LASER LIGHT Light source Light type modulated visible red light, 680 nm Laser nominal ratings Note LASER LIGHT, DO NOT STARE INTO BEAM Laser class 680 nm Wave length Beam divergence > 5 mrad approx. 3 μs Pulse length approx. 16.6 kHz Repetition rate max. pulse energy 8 nJ Black/White difference (6 %/90 %) < 20 % at 30 mm Angle deviation approx. 0.5 typ. starts from 0.05 mm @ 20 mm Object size Diameter of the light spot approx. 1 mm at a distance of 30 mm Angle of divergence approx. 1 Optical face EN 60947-5-2: 25000 Lux Ambient light limit Functional safety related parameters $MTTF_d$ 800 a Mission Time (T<sub>M</sub>) 20 a Diagnostic Coverage (DC) 0 % Indicators/operating means Operation indicator LED green, statically lit Power on , short-circuit : LED green flashing (approx. 4 Hz) Function indicator LED yellow ON: lights when object is detected **Electrical specifications** Operating voltage $U_{B}$ 12 ... 24 V No-load supply current < 10 mA In Protection class Ш Output Switching type NO contact / light on Signal output 1 NPN output, short-circuit protected, reverse polarity protected, open collector max. 30 V DC Switching voltage Switching current max. 50 mA $U_{d}$ ≤ 1.5 V DC Voltage drop Switching frequency approx. 2 kHz Response time 250 μs Directive conformity Electromagnetic compatibility Directive 2014/30/EU EN 60947-5-2:2007 EN 60947-5-2/A1:2012 Standard conformity EN 60947-5-2:2007 EN 60947-5-2/A1:2012 EN 60825-1:2007 Standards UL 60947-5-2: 2014 **Ambient conditions** -10 ... 60 °C (14 ... 140 °F) Ambient temperature -20 ... 70 °C (-4 ... 158 °F) Storage temperature **Mechanical specifications** Housing width 16 mm Housing height 25.5 mm Housing depth 4.1 mm Degree of protection IP67 Connection 2 m fixed cable Material PC (Polycarbonate) and Stainless steel Housing Optical face PMMA Cable **PUR** approx. 20 g Tightening torque, fastening screws 1 Nm Cable length 2 m Approvals and certificates E87056, cULus Recognized, Class 2 Power Source **UL** approva CCC approval CCC approval / marking not required for products rated ≤36 V IEC 60825-1:2007 Complies with 21 CFR 1040.10 and FDA approval 1040.11 except for deviations pursuant to Laser Notice No. 50,

#### Laserlabel



#### CLASS 1 LASER PRODUCT

IEC 60825-1: 2007 certified. Complies with 21 CFR 1040.10 and 1040.11 except for deviations pursuant to Laser Notice No. 50. dated June 24, 2007

# CLASS 1 LASER PRODUCT

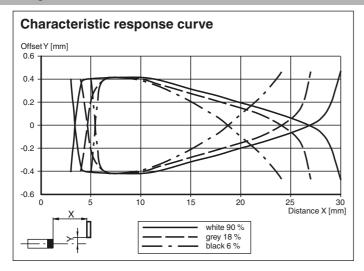
IEC 60825-1: 2007 certified. Complies with 21 CFR 1040.10 and 1040.11 except for deviations pursuant to Laser Notice No. 50, dated June 24, 2007

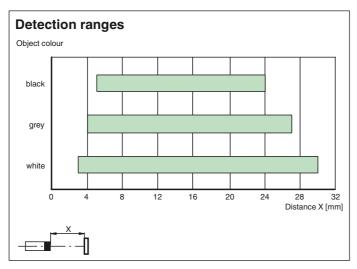
Other suitable accessories can be found at www.pepperl-fuchs.com

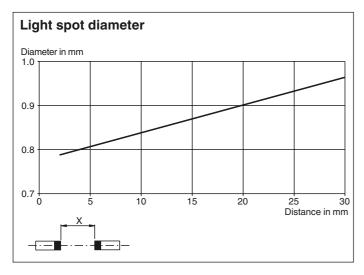
PEPPERL+FUCHS

dated June 24, 2007

# **Curves/Diagrams**







## Laser notice laser class 1

- The irradiation can lead to irritation especially in a dark environment. Do not point at people!
- Maintenance and repairs should only be carried out by authorized service personnel!
- Attach the device so that the warning is clearly visible and readable.
- The warning accompanies the device and should be attached in immediate proximity to the device.
- Caution Use of controls or adjustments or performance of procedures other than those specified herein may result in hazardous radiation
  exposure.